BJ BURTON JAMES



AUDREY

The Audrey chair, mid-scale in size, showcases gracefully curving arms and elegant high wood legs, blending timeless design with modern sophistication.

STANDARD FEATURES

Spring Construction: Sinuous

Seat Cushion: Cloud 9

Back Cushion: Down Supreme

Wood Flnish: Standard 1/4" Self-Welted Arm/Body

OVERALL DIMENSIONS

BODY DETAILS

Overall Width: 35"

Overall Depth: 39"

Overall Height: 35"

Frame Height: 32.5"

SEAT DETAILS

Seat Height: 19"

Seat Depth: 22"

ARM/LEG DETAILS

Arm Width: 6"

Arm Height: 27"

Leg Height: 5"

WOOD	FIN	ISI

(Standard)

- ☐ Cream☐ Milk
- ☐ Cloud
- ☐ Natural
- ☐ Sandalwood
- □ Caramel
- ☐ French Walnut
- ☐ Old Oak
- ☐ Umber
- ☐ Driftwood
- ☐ Shadow

NAILHEAD

FINISH*

☐ Pewter

☐ Nickel

☐ Bright Gold

☐ Black Pearl

☐ Bronze

☐ Antique Brass

☐ Black Walnut

☐ French Natural

NAILHEAD SPACING

WOOD FINISH

(Premium)*

☐ Linen

□ Pearl

□ Sand

☐ Ash

☐ Putty

☐ Slate

☐ Shale

☐ Cavalier

☐ Regent

□ Zebra

☐ Rustic Grav

☐ Black Lacquer

- ☐ Head-to-Head
- \square One On, One Off
- NAILHEAD LOCATION
- ☐ Body/Base

SEAT CUSHION FILL

THROW PILLOWS

□ Contrast Welting

☐ Flange / Mitered /
Trim COT

☐ Center Button

☐ Banded Base

☐ T-Flounce

☐ S-Flounce

(EACH)*

SKIRT

STYLE*

□ Welting

- ☐ Cloud 9 (Standard)
 ☐ Luxe Aire*
- ☐ Down Supreme*
- ☐ Spring Down*
- ☐ Trillium*

BACK CUSHION FILL

- ☐ Down Supreme (Standard)
- ☐ Blend Down*
- ☐ Regalaire*
- ☐ Trillium*

WELTING*

- ☐ 1/4" Arm Self-Welt
- ☐ 1/4" Arm Contrast Welt
- ☐ 1/4" Body Self-Welt
- ☐ 1/4" Body Contrast Welt

FABRIC PATTERN: _____

FABRIC COLOR:_____

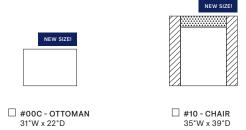
CONTRAST WELT FABRIC PATTERN: ______
CONTRAST WELT FABRIC COLOR: _____

*Denotes Upcharge

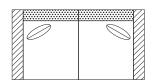
AVAILABLE PIECES

(DRAWINGS NOT TO SCALE)

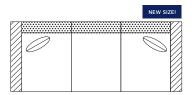
OTTOMANS/CHAIR



SOFAS



#22 - SMALL SOFA 74"W x 39"D Includes 2 - 12" x 21" throw pillows



#30 - SOFA 87"W x 39"D Includes 2 - 12" x 21" throw pillows

TRUNDLE BED

