## **BJ BURTON JAMES**



### **TEDDY 427**

The Teddy transitional split track arm chair features a welted seat and back, complemented by a substantial wood base and inset tapered block legs.

#### STANDARD FEATURES

Spring Construction: Sinuous

Seat Cushion: Cloud 9
Back Cushion: Blend Down
Wood Finish: Standard
1/4" Self-Welted Arm/Body

#### **OVERALL DIMENSIONS**

**BODY DETAILS** 

Overall Width: 39"
Overall Depth: 39"
Overall Height: 36"

Frame Height: 34"

SEAT DETAILS

Seat Height: 19" Seat Depth: 24"

ARM/LEG DETAILS

Arm Width: 7.5" Arm Height: 26"

Leg Height: 5" Wood Base

WOOD FINISH (Standard)	WOOD FINISH (Premium)*	SEAT CUSHION FILL
☐ Cream	☐ Linen	☐ Cloud 9 (Standard)
☐ Milk	☐ Pearl	☐ Luxe Aire*
☐ Cloud	☐ Sand	☐ Down Supreme*
☐ Natural	☐ Ash	☐ Spring Down*
☐ Sandalwood	☐ Putty	☐ Trillium*
☐ Caramel	☐ Slate	
☐ French Walnut	☐ Shale	BACK CUSHION FILL
☐ Old Oak	☐ Cavalier	☐ Blend Down (Standard)
☐ Umber	☐ Rustic Gray	
$\square$ Driftwood	☐ Regent	☐ Regalaire*
☐ Shadow	□ Zebra	☐ Down Supreme*
☐ Black Walnut	☐ Black Lacquer	☐ Trillium*
NAILHEAD FINISH*	NAILHEAD SPACING	CONTRAST WELTING*
☐ French Natural	☐ Head-to-Head	☐ 1/4" Arm
☐ Pewter	$\square$ One On, One Off	☐ 1/4" Body/Seat/Back
☐ Nickel	NAILHEAD LOCATION	☐ 1/8" Arm
☐ Bright Gold		☐ 1/8" Body/Seat/Back
☐ Antique Brass	☐ Body/Base	
☐ Black Pearl	•	
☐ Bronze		
FABRIC PATTERN:		
FABRIC COLOR:		
CONTRAST WELT FA	BRIC PATTERN:	
CONTRAST WELT FA	BRIC COLOR:	

THROW PILLOWS

☐ Contrast Welting

☐ Flange / Mitered / Trim COT☐ Center Button

SKIRT STYLE\*

☐ Banded Base

(EACH)\*

□ Welting

<sup>\*</sup>Denotes Upcharge

**BURTON JAMES TEDDY 427** 

### **AVAILABLE PIECES**

(DRAWINGS NOT TO SCALE)

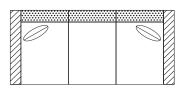
#### OTTOMANS/CHAIR/SOFAS



☐ #10 - CHAIR 39"W x 39"D



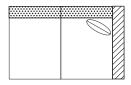
☐ #00 - OTTOMAN 30"W x 30"D



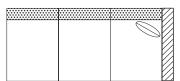
☐ #30 - SOFA 90"W x 39"D Includes 2 - 20" x 20" throw pillows

LEFT ARM

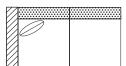
#### RIGHT ARM




☐ #72 - RIGHT ARM FACING/ LEFT SIDE ARMLESS 57.5"W x 39"D Includes 1 – 20" x 20" throw pillow



#73 - RIGHT ARM FACING/ LEFT SIDE ARMLESS 82.5"W x 39"D Includes 1 - 20" x 20" throw pillow



☐ #62 - LEFT ARM FACING/ RIGHT SIDE ARMLESS 57.5"W x 39"D Includes 1 - 20" x 20" throw pillow

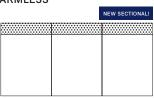


☐ #63 - LEFT ARM FACING/ RIGHT SIDE ARMLESS 82.5"W x 39"D Includes 1 - 20" x 20" throw pillow

#### **ARMLESS**

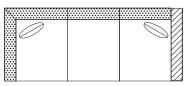


☐ #82 - 2-CUSHION ARMLESS 50"W x 39"D



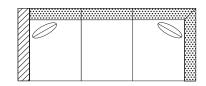
☐ #53 - 3-CUSHION ARMLESS 75"W x 39"D

#### CORNER/RIGHT ARM



☐ #33 - RIGHT ARM FACING/ LEFT SIDE CORNER 96.5"W x 39"D Includes 2 - 20" x 20" throw pillows

#### CORNER/LEFT ARM



#23 - LEFT ARM FACING/ RIGHT SIDE CORNER 96.5"W x 39"D Includes 2 – 20" x 20" throw pillows

#### **BUMPER** OTTOMAN



☐ #88 - BUMPER OTTOMAN 25"W x 43"D

#### CORNER

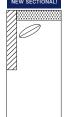


☐ #41 - CORNER 39"W x 39"D

☐ #64 - RIGHT ARM FACING/ LEFT SIDE ARMLESS 39"W x 82"D

Includes 1 – 20" x 20" throw pillow

# CHAISE



☐ #74 - LEFT ARM FACING/ RIGHT SIDE ARMLESS 39"W x 82"D Includes 1 – 20" x 20" throw pillow