(BJ) BURTON JAMES



JULIET 3907

The Juliet transitional sofa features thin, sculpted track arms and high tapered exposed wood legs, combining elegance with a modern touch.

STANDARD FEATURES

Spring Construction: Sinuous

Seat Cushion: Cloud 9

Back Cushion: Down Supreme Throw Pillows: See Schematics

Self Welting 1/2 Seats

OVERALL DIMENSIONS

BODY DETAILS

Overall Depth: 40"

Overall Height: 36"

Frame Height: 33"

SEAT DETAILS

Seat Height: 19"

Seat Depth: 22"

ARM/LEG DETAILS

Arm Width: 4"
Arm Height: 24"

Leg Height: 6"

WOOD FINISH

(Standard)

☐ Cream

☐ Cloud

☐ Natural

☐ Sandalwood☐ Caramel☐

 \square French Walnut

☐ Old Oak

☐ Umber

 $\ \square \ \mathsf{Driftwood}$

☐ Shadow

☐ Black Walnut

NAILHEAD FINISH*

☐ French Natural

☐ Pewter

□ Nickel

□ Bright Gold

 $\hfill\square$ Antique Brass

☐ Black Pearl

☐ Bronze

WOOD FINISH

(Premium)*

☐ Linen

☐ Pearl

☐ Sand

☐ Putty

☐ Slate ☐ Shale

☐ Cavalier

☐ Rustic Gray

□ Regent

□ Zebra

☐ Black Lacquer

NAILHEAD SPACING

☐ Head-to-Head

☐ One On, One Off

NAILHEAD

LOCATION

☐ Body/Base

SEAT

CUSHION FILL

☐ Cloud 9 (Standard)

☐ Luxe Aire*

☐ Down Supreme*

☐ Spring Down*

☐ Trillium*

BACK CUSHION FILL

☐ Down Supreme (Standard)

☐ Blend Down*

☐ Regalaire*

☐ Trillium*

CONTRAST WELTING*

☐ 1/4" Seat/Back Cushion

☐ 1/8" Seat/Back Cushion

CONTRAST WELT FABRIC PATTERN:

*Denotes Upcharge

CONTRAST WELT FABRIC COLOR: ___

FABRIC PATTERN: _

FABRIC COLOR:

JULIET 3907 BURTON JAMES

AVAILABLE PIECES

(DRAWINGS NOT TO SCALE)

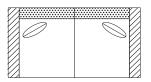
OTTOMANS/CHAIR/SOFAS



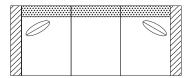
#10 - CHAIR 31"W x 40"D



☐ #00 - OTTOMAN 27"W x 22"D



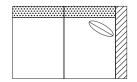
#22 - SMALL SOFA
76"W x 40"D
Includes 2 - 20" x 20" throw pillows




#30 - SOFA 89"W x 40"D Includes 2 - 20" x 20" throw pillows

LEFT ARM

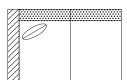
RIGHT ARM



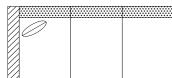
#72 - RIGHT ARM FACING/ LEFT SIDE ARMLESS 58"W x 40"D Includes 1 - 20" x 20" throw pillow



#73 - RIGHT ARM FACING/ LEFT SIDE ARMLESS 85"W x 40"D Includes 1 - 20" x 20" throw pillow

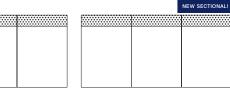


#62 - LEFT ARM FACING/ RIGHT SIDE ARMLESS 58"W x 40"D Includes 1 - 20" x 20" throw pillow



#63 - LEFT ARM FACING/ RIGHT SIDE ARMLESS 85"W x 40"D Includes 1 - 20" x 20" throw pillow

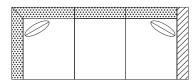
ARMLESS



#82 - 2-CUSHION ARMLESS 54"W x 40"D

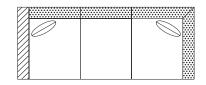
#53 - 3-CUSHION ARMLESS 81"W x 40"D

CORNER/RIGHT ARM



#33 - RIGHT ARM FACING/ LEFT SIDE CORNER 98"W x 40"D Includes 2 - 20" x 20" throw pillows

CORNER/LEFT ARM



#23 - LEFT ARM FACING/ RIGHT SIDE CORNER 98"W x 40"D Includes 2 - 20" x 20" throw pillows

CHAISE





#88 - BUMPER OTTOMAN 40"W x 40"D

CORNER



#41 - CORNER 40"W x 40"D

#64 - RIGHT ARM FACING/ LEFT SIDE ARMLESS 31"W x 70"D Includes 1 - 20" x 20" throw pillow

#74 - LEFT ARM FACING/ RIGHT SIDE ARMLESS 31"W x 70"D Includes 1 - 20" x 20" throw pillow