(BJ) BURTON JAMES



JULIET 3907

The Juliet transitional sectional series features thin, sculpted track arms and high tapered exposed wood legs, combining elegance with a modern touch.

STANDARD FEATURES

Spring Construction: Sinuous

Seat Cushion: Cloud 9

Back Cushion: Down Supreme Throw Pillows: See Schematics

Self Welting 1/2 Seats

OVERALL DIMENSIONS

BODY DETAILS

Overall Depth: 40"

Overall Height: 36"

Frame Height: 33"

SEAT DETAILS

Seat Height: 19"

Seat Depth: 22"

ARM/LEG DETAILS

Arm Width: 4"
Arm Height: 24"

Leg Height: 6"

WOOD FINISH WOOD FINISH SEAT (Standard) (Premium)* **CUSHION FILL** ☐ Cream ☐ Linen ☐ Cloud 9 (Standard) ☐ Milk ☐ Pearl ☐ Luxe Aire* ☐ Cloud ☐ Sand ☐ Down Supreme* □ Natural ☐ Ash ☐ Spring Down* ☐ Sandalwood ☐ Putty ☐ Trillium* ☐ Caramel ☐ Slate **BACK** ☐ French Walnut ☐ Shale **CUSHION FILL** ☐ Old Oak □ Cavalier □ Down Supreme ☐ Umber ☐ Rustic Gray (Standard) \square Driftwood ☐ Regent ☐ Blend Down* ☐ Shadow □ Zebra ☐ Regalaire* ☐ Black Walnut ☐ Trillium* ☐ Black Lacquer **NAILHEAD** NAILHEAD CONTRAST FINISH* WELTING* **SPACING** ☐ French Natural ☐ Head-to-Head ☐ 1/4" Arm ☐ Pewter ☐ One On, One Off ☐ 1/4" Seat/Back Cushion ☐ Nickel ☐ 1/8" Arm NAILHEAD ☐ Bright Gold ☐ 1/8" Seat/Back Cushion LOCATION ☐ Antique Brass ☐ Arms ☐ Black Pearl \square Body/Base ☐ Bronze FABRIC PATTERN: _ FABRIC COLOR: CONTRAST WELT FABRIC PATTERN: _ CONTRAST WELT FABRIC COLOR: ___

^{*}Denotes Upcharge

JULIET 3907 BURTON JAMES

AVAILABLE PIECES

(DRAWINGS NOT TO SCALE)

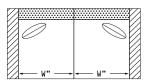
OTTOMANS/CHAIR/SOFAS



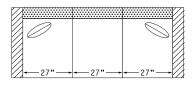
#10 - CHAIR 31"W x 40"D



☐ #00 - OTTOMAN 27"W x 22"D



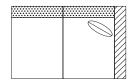
#22 - SMALL SOFA
76"W x 40"D
Includes 2 - 20" x 20" throw pillows



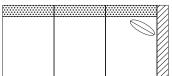
#30 - SOFA 89"W x 40"D Includes 2 - 20" x 20" throw pillows

LEFT ARM

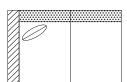
RIGHT ARM



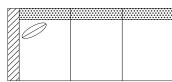
#72 - RIGHT ARM FACING/ LEFT SIDE ARMLESS 58"W x 40"D Includes 1 - 20" x 20" throw pillow



#73 - RIGHT ARM FACING/ LEFT SIDE ARMLESS 85"W x 40"D Includes 1 - 20" x 20" throw pillow

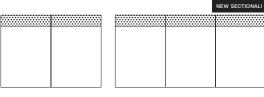


#62 - LEFT ARM FACING/ RIGHT SIDE ARMLESS 58"W x 40"D Includes 1 - 20" x 20" throw pillow



#63 - LEFT ARM FACING/ RIGHT SIDE ARMLESS 85"W x 40"D Includes 1 - 20" x 20" throw pillow

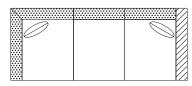
ARMLESS



#82 - 2-CUSHION ARMLESS

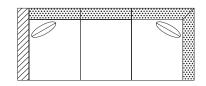
#53 - 3-CUSHION ARMLESS 81"W x 40"D

CORNER/RIGHT ARM



#33 - RIGHT ARM FACING/ LEFT SIDE CORNER 98"W x 40"D Includes 2 - 20" x 20" throw pillows

CORNER/LEFT ARM



#23 - LEFT ARM FACING/ RIGHT SIDE CORNER 98"W x 40"D Includes 2 - 20" x 20" throw pillows

CHAISE





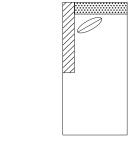
#88 - BUMPER OTTOMAN 40"W x 40"D

CORNER



#41 - CORNER 40"W x 40"D

#64 - RIGHT ARM FACING/ LEFT SIDE ARMLESS 31"W x 70"D Includes 1 - 20" x 20" throw pillow



#74 - LEFT ARM FACING/ RIGHT SIDE ARMLESS 31"W x 70"D Includes 1 - 20" x 20" throw pillow