BJ BURTON JAMES



CHASE 444

Our Designer's Choice Program provides full customization in 8 simple steps. Tailor-make your sectional by handpicking from an array of preferences.

STANDARD FEATURES

Spring Construction: Sinuous

Seat Cushion: Cloud 9
Back Cushion: Blend Down

Lumbar Pillows: See Schematics

Nailheads

OVERALL DIMENSIONS

BODY DETAILS

Overall Depth: 42"
Overall Height: 36"
Frame Height: 32"

SEAT DETAILS

Seat Height: 19" to Lumbar

Seat Depth: 22" without Lumbar

ARM/LEG DETAILS

Arm Width: 6.5" Arm Height: 25" Leg Height: 4"

WOOD FINISH (Standard)	WOOD FINISH (Premium)*	SEAT CUSHION FILL
☐ Cream	□ Linen	☐ Cloud 9 (Standard)
☐ Milk	☐ Pearl	☐ Luxe Aire*
☐ Cloud	☐ Sand	☐ Down Supreme*
☐ Natural	□ Ash	☐ Spring Down*
☐ Sandalwood	☐ Putty	☐ Trillium*
☐ Caramel	□ Slate	
☐ French Walnut	☐ Shale	BACK CUSHION FILL
□ Old Oak	☐ Cavalier	☐ Down Supreme
□ Umber	☐ Rustic Gray	(Standard)
☐ Driftwood	☐ Regent	☐ Blend Down*
☐ Shadow	□ Zebra	☐ Regalaire*
☐ Black Walnut	☐ Black Lacquer	☐ Trillium*
NAILHEAD FINISH	NAILHEAD SPACING	
☐ French Natural	☐ Head-to-Head	
☐ Pewter	\square One On, One Off	
☐ Nickel		
☐ Bright Gold	NAILHEAD LOCATION	
☐ Antique Brass	□ Arms	
☐ Black Pearl	☐ Body/Base	
☐ Bronze		
FABRIC PATTERN:		
FABRIC COLOR:		

^{*}Denotes Upcharge

AVAILABLE PIECES

(DRAWINGS NOT TO SCALE)

OTTOMANS/CHAIR/SOFAS



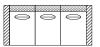
☐ #10 - CHAIR 39"W x 42"D Includes 1 - 20" x 20" throw pillow



☐ #00 - OTTOMAN 36"W x 23"D



#20 - LOVESEAT 64"W x 42"D Includes 2 - 20" x 20" throw pillows



☐ #30 - SOFA 89"W x 42"D Includes 3 - 20" x 20" throw pillows

RIGHT ARM



#72 - RIGHT ARM FACING/ LEFT SIDE ARMLESS 67"W x 42"D Includes 2 – 20" x 20" throw pillows



#73 - RIGHT ARM FACING/ LEFT SIDE ARMLESS 97"W x 42"D Includes 3 – 20" x 20" throw pillows



#94 - RIGHT ARM FACING/ LEFT SIDE ARMLESS 127"W x 40"D Includes 4 – 20" x 20" throw pillows

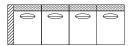
LEFT ARM



☐ #62 - LEFT ARM FACING/ RIGHT SIDE ARMLESS 67"W x 42"D Includes 2 - 20" x 20" throw pillows



#63 - LEFT ARM FACING/ RIGHT SIDE ARMLESS 97"W x 42"D Includes 3 - 20" x 20" throw pillows



#84 - LEFT ARM FACING/ RIGHT SIDE ARMLESS 127"W x 40"D Includes 4 – 20" x 20" throw pillows

ARMLESS



☐ #81 - 1-CUSHION ARMLESS 30"W x 42"D Includes 1 - 20" x 20 throw pillow




☐ #82 - 2-CUSHION ARMLESS 60"W x 42"D Includes 2 - 20" x 20" throw pillows

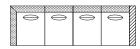


☐ #53 - 3-CUSHION ARMLESS 90"W x 42"D Includes 3 - 20" x 20" throw pillows

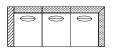
CORNER/RIGHT ARM



☐ #33 - RIGHT ARM FACING/ LEFT SIDE CORNER 108"W x 42"D Includes 3 - 20" x 20" throw pillows



#34 - RIGHT ARM FACING/ LEFT SIDE CORNER 138"W x 42"D Includes 4 - 20" x 20" throw pillows



#23 - LEFT ARM FACING/ RIGHT SIDE CORNER 108"W x 42"D Includes 3 - 20" x 20" throw pillows

CHAISE



☐ #24 - LEFT ARM FACING/ RIGHT SIDE CORNER 138"W x 42"D Includes 4 - 20" x 20" throw pillows

BUMPER OTTOMAN



☐ #88 - OTTOMAN 30"W x 28"D

CORNER

☐ #41 - CORNER 42"W x 42"D

LEFT SIDE ARMLESS 36"W x 70"D

☐ #64 - RIGHT ARM FACING/

Includes 1 - 20" x 20" throw pillow



CORNER/LEFT ARM

☐ #74 - LEFT ARM FACING/ RIGHT SIDE ARMLESS 36"W x 70"D Includes 1 - 20" x 20" throw pillow