BJ BURTON JAMES



AMELIA 115

The Amelia traditional fully upholstered bed features side rails and a footboard with a sculptural top outlined in small nailheads and finished with small exposed wood legs for a classic, elegant touch.

STANDARD FEATURES

Nailheads: Body/Base

OVERALL DIMENSIONS

BODY DETAILS Overall Width: 68", 86", or 79" Overall Depth: 89", 89", or 91" Headboard Height: 75"

LEG DETAILS Leg Height: 5" Cream
Milk
Cloud
Natural
Sandalwood
Caramel
French Walnut
Old Oak
Umber
Driftwood
Shadow
Black Walnut

WOOD FINISH

(Standard)

SELF WELTING* 1/4" Body/Base 1/8" Body/Base WOOD FINISH (Premium)*

🗆 Linen

🗆 Pearl

□ Sand

🗆 Ash

Putty

🗆 Slate

- □ Shale
- □ Cavalier

🗆 Rustic Gray

🗆 Regent

🗆 Zebra

Black Lacquer

CONTRAST WELTING*

□ 1/4" Body/Base □ 1/8" Body/Base

NAILHEAD FINISH

🗆 French Natural

- Pewter
- □ Nickel
- 🗆 Bright Gold
- □ Antique Brass
- Black Pearl
- □ Bronze

NAILHEAD SPACING

□ Head-to-Head

🗆 One On, One Off


FABRIC PATTERN:	
FABRIC COLOR:	
CONTRAST WELT FABRIC PATTERN:	
CONTRAST WELT FABRIC COLOR:	


*Denotes Upcharge


AVAILABLE PIECES

(DRAWINGS NOT TO SCALE)

BEDS







#54-Q - QUEEN BED
68"W x 89"D

□ **#54-K - KING BED** 86"W x 89"D

#54-CK - CAL KING BED 79"W x 91"D